Model No:SUM3/EXTRA Page 1 of 8

Zinc Chloride Dry Battery SUM3/EXTRA

1. Scope

This specification is applicable to the "VINNIC" brand Zinc Chloride mercury Free Dry Batteries supplied by CHUNG PAK BATTERY WORKS, LTD.

2. Technical Specification

2.1 Name (Designation) : SUM3/EXTRA (EXTRA HEAVY DUTY)

(IEC Designation): R6P

2.2 Dimensions:

Diameter : 14.5mm Height : 50.5mm

2.3 Weight (approx) : 18g2.4 Nominal voltage : 1.5V

2.5 Typical capacity : 940 mAh at 10Ω 1hrs/day (E.V.0.9V)

2.6 Typical duration : 420min at 10Ω 1hrs/day (E.V.0.9V)

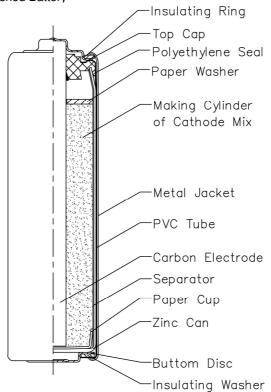
33 hrs at 43 Ω 4hrs/day (E.V.0.9V)

2.7 Retention : 90% after 12 months storage(20°C)

85% after 24 months storage(20°C)

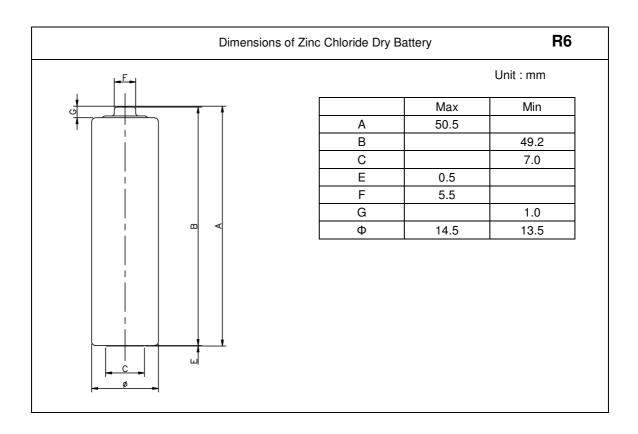
80% after 36 months storage(20 $^{\circ}$ C)

2.8 The Drawing of The Finished Battery





2.9 Outside shape dimensions and terminals:



Remarks:

- A: Overall height of battery
- B: Height between contact terminals without pip
- C: Outer diameter of negative terminal Contact area
- E: Depression of negative terminal from outer casing
- F: Diameter of positive terminal within The specified projection height
- G: Height of projected area of positive terminal, exclusive part
- Ø: Diameter of battery

3. Performance (For all test method, refer to Appendix 1)

3.1 Open-circuit voltage:

Initial	1.600 ~ 1.720V
After 12 months storage	1.530 ~ 1.680V
After 24 months storage	1.520 ~ 1.650V
After 36 months storage	1.500 ~ 1.630V

3.2 Service out-put:

	Discharge Condition			Average Minimum duration			
Standard	Load resistance	Discharge method	End point Voltage(V)	Initial	After 12 months storage	After 24 months storage	After 36 months storage
IEC	1.8Ω	*	0.90 V	210 times	189 times	178 times	168 times
IEC	3.9Ω	1hrs/day	0.80 V	155 min	139 min	132 min	124 min
REF	3.9Ω	Continuous	0.90 V	115 min	103 min	98 min	92 min
IEC	10Ω	1hrs/day	0.90 V	420 min	378 min	357 min	336 min
IEC	43Ω	4hrs/day	0.90 V	33 hrs	30 hrs	28 hrs	26 hrs

^{*: 15} s on, 45 s off for 24h per day.

The word "initial" is applicable to the products elapsed one month or lessafter production, including those, to which tests have been started in less than three month after production.

Satisfaction Standard:

- 1) 9 piece of battery will be tested for each discharging standard;
- 2) The result of the average discharging time from each discharging standard shall be equal to or more than the average minimum time requirement; and no more than one battery has a service output less than 80% of the specified requirement.
- 3) One re-test is allowed to confirm the previous result.



3.3 Overdischarge electrolyte leakage resistance:

No deformation and no external electrolyte leakage shall be observed.

3.4 High temperature electrolyte leakage resistance:

No deformation and no external electrolyte leakage shall be observed.

- 3.5 Expiry period: 3 years after manufactured
- 3.6 Expiry date representation

The expiry date is represented by means of the following abridged notation on the bottom of a completed battery.

01-2012 (manufactured in Jan, 2009)

- 3.7 Safety Test
- 3.7.1 Intended use tests and requirements (appendx: 1)

Test		Intended use simulation	Requirements
Electrical test A		Storage after partial use	No leakage (NL) No explosion (NE)
Environmental	B-1	Transportation shock	No leakage (NL) No explosion (NE)
Tests	B-2	Transportation vlbration	No leakage (NL) No explosion (NE)
Climatic-temperature C		Climatic-temperature cycling	No explosion (NE)

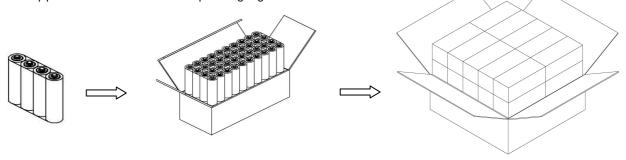
3.7.2 Reasonably foreseeable misuse tests and requirements

Test		Misuse simulation	Requirements
Electrical	D	Incorrect installation	No explosion (NE)
tests	E	External short circuit	No explosion (NE)
	F	overdischarge	No explosion (NE)
Environmental test G		Free fall	No explosion (NE)

All of test (3.7) are meet IEC 60086-5 & GB 8897.5-2006.

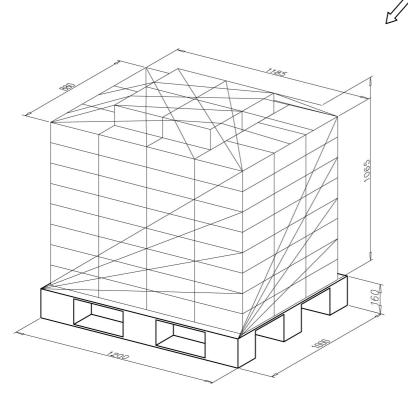
4. Brand and packaging

4.1 Appendix 1:Standard and packaging



SUM3/EXTRA -SP4 40PCS Per Display Boxes

800PCS Per Display Carton



Goods Dimension

Height: 1065 mm

Length: 1185 mm Width: 880 mm

Wooden Pallet Size

Pallet Height: 160 mm

Pallet Measure: 1200X1000 mm

Weight

Pallet Weight: 20 kgs

Net Weight: 1430 kgs

Gross Weight With Pallet: 1490 kgs

Quantity

1 Layer = 12 Cartons

12 Cartons X 8 Layer +9 Layer

(4 Cartons)=100 Cartons / Pallet

4.2 Both OEM and ODM orders are welcome.

Any specific design and packaging requirements will be accommodated as required .



5. Safety instructions

Warning	Danger
Don't throw the batteries into fire or heat the batteries	This may cause the batteries to ignite or disrupt
Don't directly solder the batteries	This may damage their insulating tapes and protective installation
Don't use the batteries with the ⊕ and the ⊖ electrode inverse	This can damage the batteries for being over-charged or over-discharged, even may cause leakage, heat generation, disrupt, or ignition
Don't expose the batteries to water	This can cause heat generation or rust
Don't charge batteries	This may result in venting, leakage, explosion and/or possibly fire
Don't disassemble or damage the external tubes of the batteries or modify the batteries (stack-up batteries) etc.	This easily results in short-circuit, leakage, even
Immediately stop using the batteries if leakage, discolor or etc. with them are detected	This may cause accidents to occur
Don't drop or strongly strike the batteries	This may result in leakage, heat generation, disrupt, even ignition
Be sure to use the batteries within a temperature range from $0^\circ\!\mathbb{C}$ to $40^\circ\!\mathbb{C}$	Charge the batteries beyond the temperature range may cause leakage, heat, generation, impaired performance, and shortening of service life of the batteries
Don't use old batteries with new ones	This may cause short-circuit or heat generation
Don't use our batteries with any other type or brand of batteries	Mixed-matching of batteries may result in leakage, heat generation and bursting
Keep the batteries out of the reach of children	To avoid being swallowed. If swallowed, please see doctor immediately



Appendix 1: Test

1. Storage and test conditions for samples

Unless otherwise specified, the storage and test conditions for samples shall be , as a general rule , at the temperature of $20\pm2^{\circ}$ C and the humidity of $65\pm20\%$.

2. Measuring instruments and devices

2.1 Voltmeter : The accuracy of the voltmeter shall be within 0.005V for each 1.5V.

The resistance of the measuring instrument shall be at least 10 times the

discharge resistance but with a minimum of $1 \Omega M$ ohms per volt of the scale.

2.2 Load resistance : The load resistance shall include all of the external circuit, and its allowance

shall be within ±0.5%.

2.3 Caliper : The caliper shall be the one having precision of 0.05 millimeters or the one having

the same or superior precision to this.

3. Test method

3.1 Dimensions : Measurements shall be made by use of the calipers.

3.2 Appearance : Examination shall be carried out by visual inspection.

3.3 Open-circuit voltage: Measurements shall be carried out before the start of discharge of the sample by use

of the voltmeter.

3.4 Service output

Discharge start time: After leaving in an atmosphere at a temperature of $20\pm2^{\circ}$ C for at least 8 hours or more.

Discharge temperature and humidity: 20±2°C, 65±20%.

Discharge method : As defined in 3.2. However discharge shall be effected for more than 5 days

during 7 days and when discharge is made twice a day, an interval of 4 hours

shall be elapsed between two discharges.

Discharge end-point: The instant when the closed-circuit voltage has reached below the end-point

voltage (as defined in 3.2, Page 3).

3.5 Overdischarge electrolyte leakage resistance

The following conditions shall be adopted for the test

(a) Discharge start point: After keeping at the temperature of 20±2°C for at least 8 hours or more

(b) Test temperature and humidity: 20±2°C, 65±20%

(c) Load resistance : 5 Ω

(d) Test method : Continuous discharge for 48hours



3.6 High temperature electrolyte leakage resistance

The following conditions shall be adopted for the test

(a) Test temperature and humidity: 45±2°C, below70%

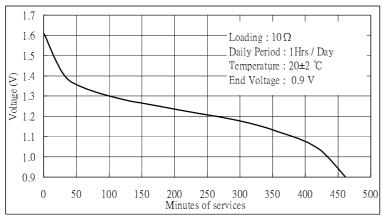
(b) Test period : 30 days

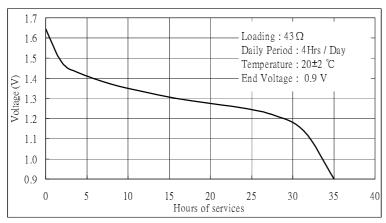
(c) Test method : Leave to stand still.

Appendix 2: Discharge characteristics:

STANDARD DISCHARGE CURVE:

STANDARD DISCHARIGE SCHVE.





TEMPERATURE CHARACTERISTICS:

(Discharge continuously at various resistance)

